

TRAVERTINA RAW

DESCRIPTION: Double-sided wall **TEXTURE:** Brushed Travertine

PALLET OVERVIEW

			÷
	• • •		•
		**	



COMPATIBLE CAPS

See page 140 for product compatibility.

NOTES

The dimensional tolerance for Stonedge wet cast retaining wall units is: $\pm\,^3\!\!/_6{''}$ (5 mm) for height and $\pm\,^1\!\!/_2{''}$ (13 mm) for length and width. During the installation, the level between adjacent wall units will vary (usually more than for a dry cast wall unit) in order to obtain a more realistic appearance of a natural stone wall.

See page 135 to 156 for more technical information.

Specifications per pallet	Imperial	Metric
Cubing	31.75 ft²/pal	2.95 m²/pal
	63.5 lin. ft /pal	19.36 lin. m/pal
Approx. Weight	2 902 lbs	1 316 kg
Number of rows	4	
Coverage per units	0.66 ft²/unit	0.06 m²/unit
Coverage per row	7.94 ft ² /row	0.74 m ² /row
Linear coverage per row	15.88 lin. ft/row	4.84 lin. m/row







TRAVERTINA RAW

DESCRIPTION: Corners and pillars **TEXTURE:** Brushed Travertine

PALLET OVERVIEW

^	^	۸
A	А	A
A	A	A



COMPATIBLE CAPS

See page 140 for product compatibility.

NOTES

The dimensional tolerance for Stonedge wet cast retaining wall units is: $\pm\,^3\!\!/_6{''}$ (5 mm) for height and $\pm\,^1\!\!/_2{''}$ (13 mm) for length and width. During the installation, the level between adjacent wall units will vary (usually more than for a dry cast wall unit) in order to obtain a more realistic appearance of a natural stone wall.

See page 135 to 156 for more technical information.

Specifications per pallet	Imperial	Metric
Cubing	24 units	24 units
Approx. Weight	1 576 lbs	715 kg
Number of rows	2	
Pillar height	36 in	914 mm

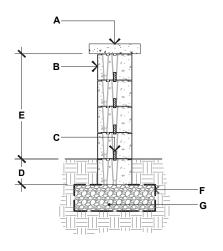


Unit din	nensions	in	mm	Units/pallet
	Height	6	152	24 units
- 10	Depth	7 ¹⁵ / ₁₆	202	
	Length	15 %	403	



INSTALLATION GUIDE

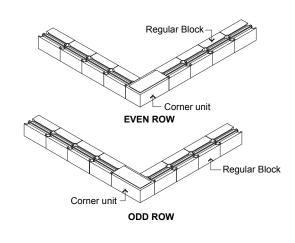
FREESTANDING WALLS - TRAVERTINA RAW

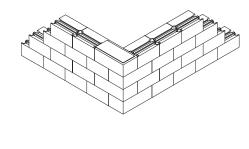


TRAVERTINA RAW

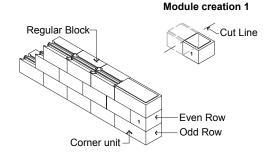
- TECHO-BLOC CAP UNIT, SECURED TO UNIT BELOW WITH FLEXLOCK ADHESIVE
- TRAVERTINA RAW DOUBLE-SIDED WALL UNIT SECURE EACH ROW WITH FLEXLOCK ADHESIVE
- C. CONNECTOR
- **D.** EMBEDMENT DEPTH, 6" (150 mm) MIN.
- E. 24" (612 mm) MAX.
- F. GEOTEXTILE
- COMPACTED GRANULAR LEVELING PAD, 6" (150 mm) THICK MIN. THICKNESS ACCORDING TO PROJECT SPECIFIC CONDITIONS

90° CORNER OF A DOUBLE-SIDED WALL





DOUBLE-SIDED WALL - END OF A STRAIGHT WALL

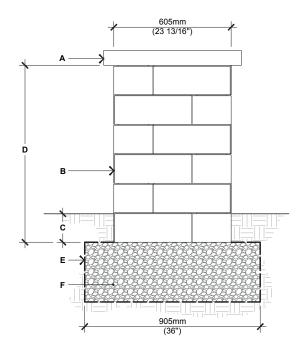


GENERAL NOTES

- Alternate odd and even rows.
- Stagger joints from one row to the next.
- Glue all modules at each row with Flexlock adhesive.

INSTALLATION GUIDE

PILLARS - TRAVERTINA RAW



TRAVERTINA RAW

- **A.** PILLAR CAP UNIT (SECURE WITH FLEXLOCK ADHESIVE)
- **B.** TRAVERTINA RAW PILLAR UNIT SECURE EACH ROW WITH FLEXLOCK ADHESIVE
- C. EMBEDMENT 6" (150 mm) MIN.
- **D.** 36" (917 mm), HEIGHT PER PALLET 42" (1067 mm), MAXIMUM HEIGHT
- E. GEOTEXTILE
- F. COMPACTED GRANULAR BASE 6" (150mm) THICK MIN. THICKNESS ACCORDING TO PROJECT SPECIFIC CONDITIONS

For all possible combinations of pillars and caps, please refer to the correspondence table on page 140

Variable Cap unit secured to unit below with Flexlock adhesive Travertina Raw wall unit

For all possible combinations of walls and caps, please refer to the correspondence table on page 140